

8680



DOOR FEATURES

Effective Joint Seals —


Snug fitting tongue-and-groove section joints reduce wind and weather from entering the garage.

Foamed-In-Place Polyurethane Insulation

Provides thermal efficiency with an R-value* of 12, helps block street noise and makes the door operate more quietly.

Bottom Weather Seal

This bulb shaped seal blocks draft and debris from entering the garage.



High Cycle Spring Option

Choose a 25,000 cycle spring for more than twice the life of a standard torsion spring.

TorqueMaster® Plus Counterbalance System

Contains springs safely inside a steel tube to prevent accidental release of tension that could cause injury and features anti-drop safety technology.

Wind Load Options wind SAFE



Model 8680 is available with hardware and reinforcements to comply with building codes in regions with high winds.

Limited Lifetime Warranty





^{*}Wayne Dalton uses a calculated door section R-value for our insulated doors.

Choose Your Style

Horizontal Raised high

Vertical Raised













Available in Oak wood-grain pattern

Available in Oak wood-grain pattern

Available in Cherry wood-grain pattern

Available in Mahogany wood-grain pattern

Larger sized doors are available (up to 14' high and 18' wide) depending on panel style. *Doors over 9' wide have a vertical seam added for support.

Choose Your Color



White



Honduran Mahogany



Walnut



Gray



Cherry





Green



Clay



Red Oak



Natural Oak



Mahogany

Stain samples shown above on Oak wood-grain pattern. Actual colors may vary slightly from brochure due to fluctuations in staining, grain or the printing process. Always request a color sample from your dealer for accurate color matching. A top clear coat may need to be reapplied periodically to maintain the factory finish.

3 Choose Your Windows

For Horizontal Raised and Horizontal V-Groove panels



For Vertical Raised panels



For Horizontal V-Groove panels



For Sonoma panel




Plain Lite



16 Lite



6 Lite



20 Lite



8 Lite



12 Lite

Not all windows available for all panel designs. Window configuration may vary depending on door size. See Dealer or website for complete window selection.

Optional window placement





Windows may be arranged vertically or horizontally. Up to 50% of the door can include windows. Windows placed in the bottom section of the door must have DSB 1/8", tempered, or 1/2" insulated glass.

Glass Options



Cleart

Arrow



Obscure Tempered*



Gray Tinted Tempered



Satin Etched Privacy**



Green Tinted Tempered



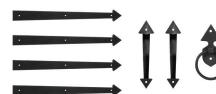
Bronze Tinted Tempered

†Insulated option available for Horizontal and Vertical Raised panels.

- *Not available on Sonoma panel.
- **Available in tempered.

Low E glass also available.

4 Choose Your Decorative Hardware





Barcelona





Spear

Please visit our website at wayne-dalton.com for a complete selection of hardware.





Garage Door Design Center

To see this door on your home, visit **wayne-dalton.com**, or download our Garage Door Design Center app. Upload a photo of your home and experiment with panel designs, color options, window styles and decorative hardware designs. Instant curb appeal awaits you with just a click of your mouse.



DISTRIBUTED BY:

2501 S. State Hwy. 121 Bus., Ste 200 Lewisville, TX 75067

wayne-dalton.com











